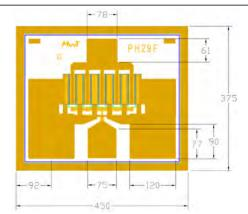




# **MwT-PH29F** 18 GHz Medium Power AlGaAs/InGaAs pHEMT

## **Features:**

- 28.5 dBm of Power at 12 GHz
- 13 dB Small Signal Gain at 12 GHz
- 48% PAE at 12 GHz
- 0.25 x 800 Micron Refractory Metal/Gold Gate
- Excellent for Medium Power, Gain, and High Power Added Efficiency
- Ideal for Commercial, Military, Hi-Rel Space Applications



Chip Dimensions: 450 x 375 microns Chip Thickness: 100 microns

## **Description:**

The MwT-PH29F is a AIGaAs/InGaAs pHEMT (Pseudomorphic-High-Electron-Mobility-Transistor) device whose nominal 0.25 micron gate length and 800 micron gate width make it ideally suited for applications requiring high-gain and medium power up to 18 GHz frequency range. The device is equally effective for either wideband (e.g. 6 to 18 GHz) or narrow-band applications. The chip is produced using reliable metal systems and passivated to insure excellent reliability.

## Electrical Specifications: at Ta= 25 °C

PARAMETERS & CONDITIONS	SYMBOL	FREQ	UNITS	MIN	TYP
Output Power at 1dB Compression Vds=8.0V Ids=0.7xIDSS	P1dB	12 GHz	dBm		27.5
Saturated Power Vds=8.0V lds=0.7xlDSS	Psat	12 GHz	dBm		28.5
Output Third Order Intercept Point Vds=8.0V Ids=0.7xIDSS	OIP3	12 GHz	dBm		35.0
Small Signal Gain Vds=8.0V lds=0.7xlDSS	SSG	12 GHz	dB		13.0
Power Added Efficiency at P1dB Vds=8.0V lds=0.7xIDSS	PAE	12 GHz	%		48

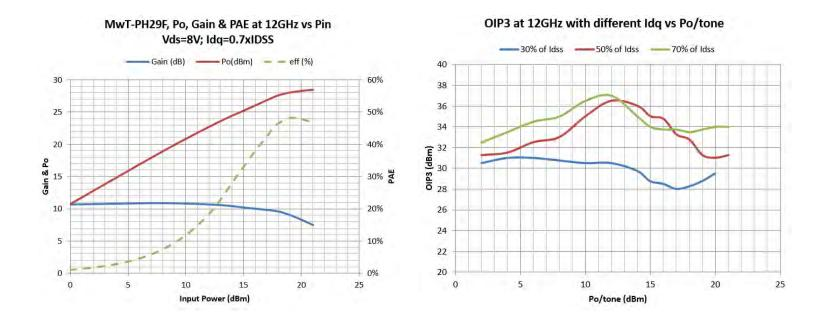
Note: Ids should be between 40% and 80% of Idss. Currently, our data shows Ids at 70% of IDSS. Low Ids will improve efficiency, but high Ids will make Psat and IP3 better.

## DC Specifications: at Ta= 25 °C

PARAMETERS & CONDITIONS		SYMBOL	UNITS	MIN	TYP	MAX
Saturated Drain Current Vds= 3.0 V Vgs= 0.0 V	IDSS	mA	160		200	
Transconductance Vds= 2.5 V Vgs= 0.0 V		Gm	mS		250	
Pinch-off Voltage Vds= 3.0 V lds= 1.0 mA		Vp	V		-0.8	-1.0
Gate-to-Source Breakdown Voltage lgs= -0.3 mA		BVGSO	V		-16.0	
Gate-to-Drain Breakdown Voltage lgd= -0.3 mA		BVGDO	V		-18.0	
Chip Thermal Resistance	Chip & 71 pkg 70 & 73 pkg	Rth	C/W		50 170*	

\* Overall Rth depends on case mounting

# 18 GHz Medium Power AlGaAs/InGaAs pHEMT

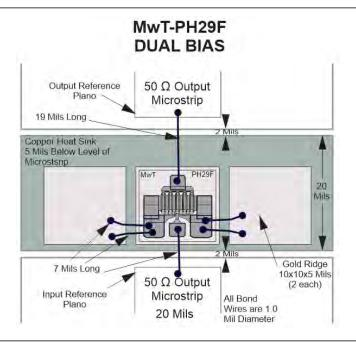


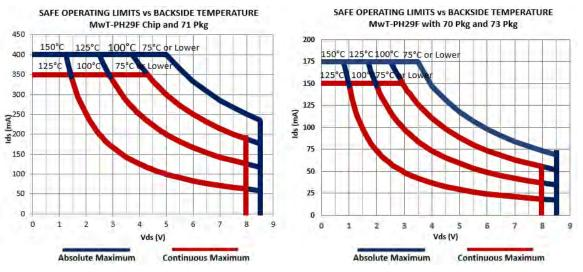
Freq	ZS		Z	Psat		
GHz	Mag	phase	mag	phase	dBm	
2	0.89	91.00	0.20	151.70	28.57	
4	0.87	133.00	0.25	149.30	28.52	
6	0.85	150.00	0.32	133.90	28.42	
8	0.88	158.00	0.31	143.00	28.50	
10	0.88	163.00	0.36	138.00	28.47	
12	0.89	175.00	0.38	144.50	28.65	

### MwT-PH29F, Load Pull data, Vds=8V, Idq=0.7xIdss

The load pull data is based on nonlinear model provided by the foundry that processes the device.

# 18 GHz Medium Power AlGaAs/InGaAs pHEMT





### Units Cont Max1 Absolute Max2 Symbol Parameter VDS Drain to Source Volt. V 8.0 8.5 °C Tch **Channel Temperature** +150 +175 °C Tst Storage Temperature -65 to +150 +175 400 Pin **RF Input Power** mW 300

## **Absolute Maximum Rating**

### Notes:

1. Exceeding any one of these limits in continuous operation may reduce the mean-time- to-failure below the design goal.

2. Exceeding any one of these limits may cause permanent damage.

# MwT-PH29F 18 GHz Medium Power AlGaAs/InGaAs pHEMT

## **S-Parameters**

S-PARAMETER Vds=8.0V, lds= 0.7 x ldss										
Freq.	St	1	S2	21	St	2	S	2	К	GMAX
GHz	dB	Ang (°)	dB	Ang (°)	dB	Ang (°)	dB	Ang (°)		dB
1	-0.712	-67.337	23.023	139.525	-32.599	57.496	-5.155	-23.436	0.169	27.811
2	-1.353	-108.137	20.085	115.840	-29.767	41.079	-6.895	-34.175	0.300	24.926
3	-1.665	-131.813	17.484	100.794	-28.622	34.042	-7.978	-40.417	0.423	23.053
4	-1.763	-146.856	15.400	89.895	-28.156	31.334	-8.553	-45.057	0.530	21.778
5	-1.885	-157.678	13.551	81.830	-28.171	31.322	-9.010	-50.315	0.699	20.861
6	-1.916	-165.644	12.211	74.642	-27.788	33.022	-9.071	-53.629	0.786	20.000
7	-1.895	-173.359	10.986	67.218	-27.597	34.315	-9.208	-58.792	0.877	19.291
8	-1.799	-178.234	9.805	61.180	-27.386	35.942	-9.089	-66.587	0.920	18.596
9	-1.812	176.799	8.648	54.437	-27.206	39.784	-9.273	-73.885	1.057	16.466
10	-1.777	171.859	7.816	48.903	-26.686	40.303	-8.856	-79.598	1.045	15.947
11	-1.680	166.906	7.074	42.841	-26.328	44.397	-8.779	-86.121	1.033	15.586
12	-1.603	163.630	6.265	37.485	-25.918	47.483	-8.540	-93.146	1.026	15.103
13	-1.640	160.115	5.521	31.985	-25.233	49.370	-8.271	-100.349	1.050	14.016
14	-1.615	157.560	4.698	27.199	-24.623	52.216	-7.926	-107.380	1.050	13.287
15	-1.533	152.951	4.147	22.340	-24.021	54.193	-7.658	-113.008	0.987	14.084
16	-1.353	150.924	3.478	16.561	-22.985	54.691	-7.219	-121.113	0.798	13.231
17	-1.425	148.177	2.835	11.779	-22.403	55.650	-6.777	-127.836	0.839	12.619
18	-1.311	146.809	2.236	7.466	-21.459	56.044	-6.257	-135.260	0.706	11.848
19	-1.286	145.148	1.551	3.522	-20.735	55.550	-6.003	-140.108	0.675	11.143
20	-1.136	140.448	1.032	-1.969	-20.112	54.770	-5.697	-145.992	0.573	10.572
21	-1.230	137.630	0.160	-7.121	-19.229	55.449	-5.186	-151.442	0.604	9.695
22	-1.163	135.653	-0.361	-11.359	-18.769	54.385	-4.748	-156.476	0.539	9.204
23	-1.003	134.207	-0.870	-15.331	-18.253	51.773	-4.515	-162.925	0.435	8.691
24	-1.066	131.414	-1.646	-19.291	-17.634	50.708	-4.317	-168.685	0.490	7.994
25	-1.027	129.270	-2.280	-24.007	-17.122	48.641	-3.752	-174.041	0.420	7.421
26	-0.915	127.789	-2.841	-27.153	-16.387	45.878	-3.430	-178.848	0.320	6.773
27	-0.862	125.477	-3.472	-30.993	-15.709	44.780	-3.126	176.329	0.280	6.119
28	-0.863	124.404	-4.116	-33.323	-15.403	42.689	-2.958	171.827	0.287	5.643
29	-0.850	121.049	-4.841	-36.377	-14.913	40.266	-2.709	167.484	0.284	5.036
30	-0.883	119.313	-5.459	-38.681	-14.322	37.936	-2.480	163.570	0.282	4.431

Available Packaging: 70 Package - MwT-PH29F70 71 Package - MwT-PH29F71 73 Package - MwT-PH29F73

# **MwT-PH29F** 18 GHz Medium Power AlGaAs/InGaAs pHEMT

## **Contact Information**

For additional information please visit <u>www.cmlmicro.com</u> or contact a sales office.

Europe	America	Asia			
Maldon, UK	Winston-Salem, NC	Singapore			
• Tel +44 (0) 1621 875500	• Tel +1 336 744 5050	• Tel +65 6288129			
<u>sales@cmlmicro.com</u>	<ul> <li><u>us.sales@cmlmicro.com</u></li> </ul>	<ul> <li><u>sg.sales@cmlmicro.com</u></li> </ul>			

Although the information contained in this document is believed to be accurate, no responsibility is assumed by CML for its use. The product and product information is subject to change at any time without notice. CML has a policy of testing every product shipped using calibrated test equipment to ensure compliance with product specification.

© 2022 CML Microsystems Plc